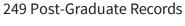
iSchool Illini Success 2018-2020

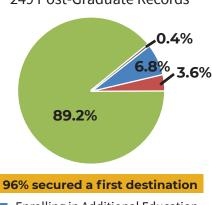
Master's in Information Management (IM) First Destination Report

The report includes students who graduated during the 2018-2020 academic year. The data came from several verifiable sources. The vast majority of data came from the campus-wide survey, which invited graduates to provide information about their post-graduation status at regular intervals for six months following their graduation. In addition to the survey, data were also gathered from college reports and a limited use of graduates' LinkedIn profiles. The graduating class consisted of master's students in the Information Management program.

Please note, the salaries listed below are greatly influenced by profession, previous educational backgrounds, and previous pre-professional and professional experience.

IM Post-Graduate Status, 2018-2020





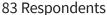
- Enrolling in Additional Education
- **Seeking Employment**
- Employed

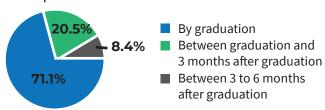
0%

10%

■ Engaged in Military Service

When Respondent Received First Job Offer, 2018-2020





IM Knowledge Rates, 2018-2020

Graduates	335
Primary Status Respondents	165
Post-Graduate Data Entries	252
First Destinations Response Rate	49%
Knowledge Rate	75%

Knowledge rate is the amount of information collected about post-graduate outcomes (employment, continuing education, etc.) collected through the First Destinations Survey, student communications, and social media, compared to the overall count of graduates for

Select IM Graduate Employment by Industry, AY 2018-2020 214 Graduates

30%

40%

0.9% 28.5% IT & Tech Business & FinTech 15.0% 6.5% 6.1% Management Consulting 7.9% Industry & Manufacturing 5.6% Other Professions 23.4%

- Internet & Software
- Electronics & Computer Hardware
- Telecommunications
- High Tech & Information Technology
- Investment & Finance
- Retail Trade
- Other Business
- Management Consulting
- Industry & Manufacturing
- Other Professions

Other Business includes: Business Services, Food & Beverage, and Insurance.

Industry & Manufacturing includes: Aerospace & Aviation, Automotive, Transportation & Logistics, Utilities and Renewable Energy, and Misc.

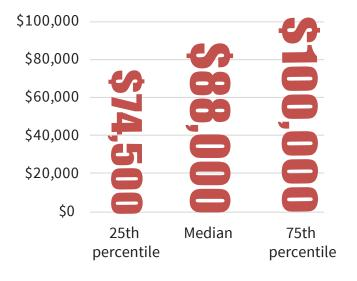
Other Professions includes: Entertainment; Healthcare/Health Services; Higher Education; Journalism, Media & Publishing; Movies, TV, Music; Non-Profit/Philanthropy; Research; Real Estate; and Staffing & Recruiting.

20%

IM Salary Data

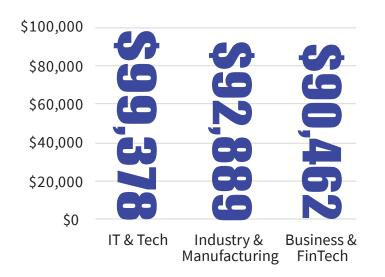
IM Salaries, AY 2018-2020

55 Graduates Responding



IM Average Annual Salary by Industry, AY 2018-2020

40 Graduates Responding



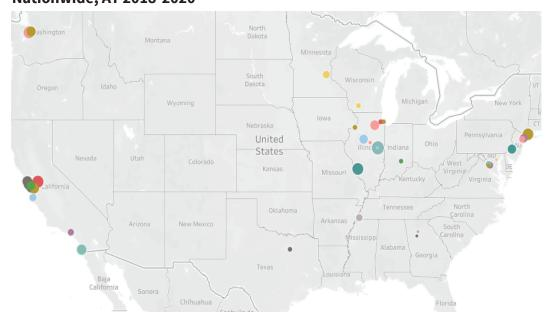
Signing Bonus, 3-Year Average, AY 2018-2020

33 Graduates Responding



IM First Destination Data

Nationwide, AY 2018-2020



Illinois, AY 2018-2020



Select Employers Extending Full-time Offers to IM Graduates, 2019-2020

AEROSPACE

Northrop Grumman

AGRICULTURE

AGCO Caterpillar Syngenta

AUTOMOTIVE

Tesla Motors

ELEC. & COMPUTERS

Gecko Robotics IBM Iluvatar CoreX Micron Technology Pattern Computer

ENTERTAINMENT

Group 6 Studios Inke

FOOD & BEVERAGE

Cargill The Kraft Heinz Company Yum! Brands

HEALTH SERVICES

Castlight Health
DeciBio
Eagle
Pharmaceuticals
HealthCrowd
IQVIA

Sigma-Aldrich Stanford Health Care

HIGHER EDUCATION

University of Illinois Urbana-Champaign Washington State University Foundation

INDUSTRY & MANUFACTURING

Boeing McMaster-Carr

INSURANCE

COUNTRY Financial Tower Hill Insurance Group Verisk Analytics

INTERNET & SOFTWARE

SOFTWARE
Affine Analytics
Amazon
Appen
Cisco Systems
Citrix
Conexiom
Confluent
Denodo
Technologies
Dunn Solutions
Group
Exabeam

Facebook Godaddy Google Hawaii Integrated

Analytics
Hawksearch
ICURO
Indeed
InfoSys
LockerDome
Microsoft

Okta OneTrust Quantiphi

Quicket Solutions

SAP

Sensors Data SlickDeals Smule

Spectrum Labs Stealth Startup Tencent

TikTok Uptake uxoffer Venmo Verizon Media

Wolfram Yahoo!

Yuanfudao (China)

INVESTMENT & FINANCE

9f International Holdings Akuna Capital Capital One China CITIC Bank Coinbase Discover Financial Services Experian Goldman Sachs Integra Credit Morningstar PayPal Synchrony Upgrade Inc. Visa

MANAGEMENT CONSULTING

WalletHub

Chalmers St.
Consulting
Deloitte
EY
KPMG
PwC
Slalom
Synpulse
Management
Consulting
Tata Consultancy
Services

ZS Associates

NON-PROFITS

Chicago Council on Global Affairs Korea Innovation Center, Washington D.C.

REAL ESTATE

Hoolihome Landing

RETAIL TRADE

Foot Locker Lands' End Neiman Marcus Group Nordstrom Procter & Gamble Target Under Armour Walmart Wayfair

TELECOM

Motorola Solutions Oppo (China)

TRANSPORTATION & LOGISTICS

FedEx Services J D Logistics Ryder System Uber Technologies

Select Titles of IM Graduates, 2019-2020

Account Manager
Algorithm Engineer
Analyst
Analytics Engineer
Artificial Intelligence Engineer
Associate Director for Public
Engagement
Associate Solutions Architect
Audit Analytics Specialist
Business Data and Reporting
Analyst
Business Intelligence Analyst
Business Intelligence Engineer
Business Unit Analyst
Computer and Data Scientist

CPQ Technology Consultant

Consultant

Credit Risk Analyst
Data Analyst
Data Engineer
Data Infrastructure Engineer
Data Scientist

Data Scientist II, Personalization Data Scientist Project Manager

Data Specialist

Digital Risk Solutions Associate

Frontend Developer
IT Associate Manager
Junior Data Scientist
Junior Developer C++
Lead Systems Engineer
Machine Learning Engineer

Product Manager Project Manager Research Analyst
Research Assistant
Rewards Project Manager
Search Engine Evaluator
Senior Analyst
Senior Business Intelligence
Analyst
Senior Data Scientist
Senior Data Analyst
Service Operations Analyst

Software Development Engineer Software Engineer

Software Enginee SQL Developer

Technical Account Manager Technical Product Manager Technical Project Manager Web Developer